

Series 6, Integrated Design Hood, 90 cm, clear glass black printed DBB97AM60B





Optional accessories

DWZ0IT0P0	Long Life odor filter (replacement)
DWZ1IB6K1	Chimney extension 450-854 mm
DWZ1IB6N1	Chimney extension 187-360 mm
DWZ1IT1D1	Long Life recirculation kit external
DWZ1IX1B6	Clean Air Plus odor filter (replacement)
DWZ1IX1C6	Clean Air Plus recirc. kit external
DWZ6IB1B4	Clean Air Standard odor filter (repl.)
DWZ6IB1I4	Clean Air Standard recirculation kit

Perfectly integrated design hood for flush installation and optimal usage of space inside your cupboard.

- Silent: maximum extractor performance with minimal noise.
- An impressive extraction rate of m3/h ensures this hood will have your kitchen odour free in no time.
- Expanded storage space: the hood can hold up to 10 kg on each side.
- Glass panel with integrated TouchSelect control: an automatic recognition of the glass panel position enables automatical operation of power level and light.
- Easy to clean: thanks to the well thought-out design, such as smooth surfaces, the hood is easy to clean.

Technical Data Typology: Built-in/Built-under Length of electrical supply cord:130.0 cm Min. required niche size for installation (HxWxD): $340 \text{mm} \times 860.0 \text{mm}$ Minimum distance above a gas hob:650 mm Type of control:Electronic Boost position output recirculating:652 m³/h Maximum output recirculating air:451 m³/h Diameter of air outlet: 120 / 150 mm Grease filter material: Washable stainless steel Frequency: 50 Hz Plug type:GB plug Installation type:Built-in





Series 6, Integrated Design Hood, 90 cm, clear glass black printed DBB97AM60B

Perfectly integrated design hood for flush installation and optimal usage of space inside your cupboard.

Variant

- 90 cm wide
- Installation: Cupboard 90 cm
- Suitable for ducted or recirculating operation
- For recirculated extraction various recirculation kits are available as optional accessories.

Design

- Flush-fitted installation for a seamless integration in wall cupboards.
- Space efficient compact design for extra storage possibilities on the hood, up to max. 10 kg storage weight per side.
- Glass panel with touch control for an easy operation and enhanced vapor capture.
- Extraction and lighting are automatically turned on and off by opening and closing the glass panel.
- Lighting can also be turned on and off when the glass panel is closed by quick hand touch on control panel.
- Includes mats for hood storage areas, protectioning against scratches and to help prevent items moving in this space.

Features

- Electronic control via TouchControl
- 3 power levels & intensive setting
- Softlight dimmer function
- 3 x 2 W LED lights
- Colour Temperature: 3500 K
- Light Intensity: 517 lux
- Automatic intensive revert
- Automatic intensive revert (6mins)
- Steel filter cover
- 2 removable metal grease filter cassettes
- Easy to clean smooth surfaces and materials.

Performance

- Extraction rate according to EN 61591 ø 15 cm:
- max. Normal use460m3/h
- Intensive749 m³/h
- Noise level according to EN 60704-3 and EN 60704-2-13 exhaust air:
- Max. normal use:63dB(A) re 1 pW
- Intensive:73 dB(A) re 1 pW
- Noise max. Normal Level: Noise, max. speed in normal us: $63~\mathrm{dB}$ dB^*
- With the Clean Air Plus recirculation kit (available as optional accessory) your appliances reaches:
- Extraction rate in recirculation mode: Max. normal use:451m³/h
- Intensive:652m³/h
- Noise level in recirculation mode: Max. normal use:67dB(A) re 1 pW
- Intensive:74 dB(A) re 1 pW

Planning and installation information

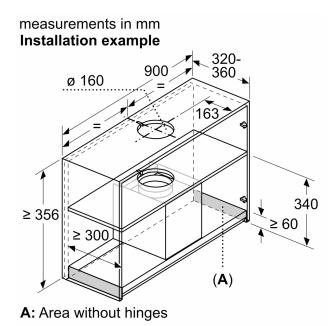
- Installation system: IDH comfort installation
- Suitable for installation in bottomless wall cupboards.
- Enclosed spacers for installation in wall cupboards with maximum depth of up to 360mm.
- For installation in higher wall cupboards chimney extensions are available as optional accessories.
- Chimney extensions are compatible with the available recirculation kits.
- Dimensions (HxWxD): 340 x 897 x 298 mm
- Built-in dimensions (HxWxD): 340 x 860 x 300 mm
- Diameter pipe Ø 150 mm (Ø 120 mm enclosed)
- Back-pressure flap: Yes
- Electrical cable length 1.3 m
- Please reference the built-in dimensions provided in the installation drawings

Consumption Data

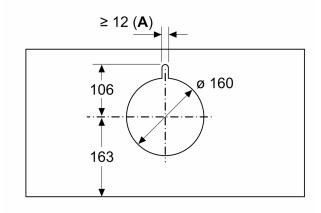
- Energy Efficiency Class: B (at a range of energy efficiency classes from A+++ to D)
- Average Energy Consumption: 64.7 kWh/year*
- Blower Efficiency Class: B*
- Lighting Efficiency Class: A*
- Grease Filtering Efficiency Class: B*
- Power rating: 259 W
- * In accordance with the EU-Regulation No 65/2014

Series 6, Integrated Design Hood, 90 cm, clear glass black printed DBB97AM60B

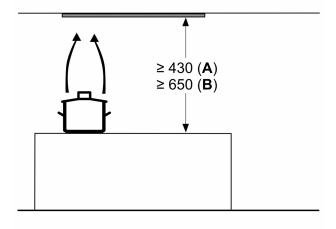
measurements in mm Front view **←** 250 **→** 280 340 60 860 -897-



measurements in mm



measurements in mm



A: Cable bushing

from upper edge of pan support **A:** min. 430 electric **B:** min. 650 gas



